



## Who We Are



Bio Compression has been the leading manufacturer of pneumatic compression devices for almost 40 years.

All of our pumps are lightweight and user friendly with a non-peristaltic action that mimics the body's own natural function. This action helps to increase circulation and reduce edema to manage your symptoms and improve your quality of life.

Compression therapy is used for the treatment of lymphedema, lipedema, venous insufficiency, wound healing, DVT prophylaxis, and many other circulatory disorders.

Based in Moonachie, New Jersey – our manufacturing facility is focused on quality products, boasting the largest selection of garments and the longest guarantee in the industry.

With countless clinical studies to prove the efficacy of our products, it's no wonder that patients from all over the world use Bio Compression devices to help treat their lymphatic and circulatory disorders. We are proud to help you.















## Contents

PRODUCT CATEGORY	PAGE
Sequential Circulators —	4-5
Garment Quality	6-7
4 Chamber Leg Sleeves	8-9
8 Chamber Leg Sleeves	10-11
4 Chamber Arm Sleeves	12-13
8 Chamber Arm Sleeves	14-15
Advanced Therapy Vests	16-17
Bio Pants and Abdominal Sleeves	18-19
Custom Sleeves	20-21

# Sequential

### On the forefront of pneumatic compression are our 2000 series pumps. Designed to be user friendly, a digital

screen allows for easy operation. The pause button allows you to stop treatment and start again without skipping a beat; focus therapy allows for extra attention to a specific area; and the compliance meter keeps track of your hours of use. These gradient sequential pneumatic compression devices are used for the treatment of lymphedema, venous insufficiency, and various other circulatory disorders. Improve your quality of life starting today with the 2000 series pumps.



SC-2004-DL

SC-2008-DL

### Benefits Include:

- Manage pain
- Increase lymphatic and vascular flow
- Promote wound healing
- Reduce swelling
- Prevent infection
- Improve quality of life

### **Indications**

- Lymphedema
- Lipedema
- Phlebolymphedema
- DVT prophylaxis
- Chronic venous insufficiency
- Wound care

### **Key Features:**

- 4-Chamber compression therapy
- Unilateral or bilateral capability
- Adjustable pressure between 10 and 120 mmHq
- Adjustable cycle time between 60 and 120 seconds
- Timer with a countdown or continuous mode
- Focus therapy
- Pause button
- Compliance meter
- 3 year warranty

Specifications:

Dimensions: 11 cm  $\times$  30 cm  $\times$  18 cm

Weight: 1,5 kgs

### Key Features:

- 8-Chamber compression therapy
- Unilateral or bilateral capability
- Adjustable pressure between 10 and 120 mmHg
- Adjustable cycle time between 60 and 120 seconds
- Timer with a countdown or continuous mode
- Focus therapy
- Pause button
- Compliance meter
- 3 year warranty

Specifications:

Dimensions: 11 cm x 30 cm x 18 cm

Weight: 1,7 kg





See product manual for warnings, precautions, and contraindications.

# Circulators

### SC-4008-DL

Designed with you in mind, the 4008 pump has cutting edge

technology with a digital touch screen. The user can program the pressure in any, or all, of the 8 chambers - always maintaining higher pressure distally to prevent backflow. Featuring a pause button that allows you to take a break and come back to where you left off; focus therapy for patients with a special area that needs attention; and a compliance meter to keep track of your hours of use. The ultimate gradient pneumatic

compression device for the treatment of lymphedema, venous insufficiency, and various other circulatory disorders.

The 4000 series pumps are as unique as the population they serve.



- 8 chamber system
- Unilateral or bilateral capability
- Touch Screen LCD
- Adjustable pressure between
   10 and 120 mmHg in all chambers
- Adjustable cycle time between 60 and 120 seconds
- Timer with a countdown or continuous mode
- Pre-Therapy mode
- Focus therapy
- Pause button
- Compliance meter
- 3 year warranty



Specifications: Dimensions: 11 cm x 30 cm x 18 cm Weight: 1,7 kg



See product manual for warnings, precautions, and contraindications.




### Made to the



Bio Compression Systems produces the most extensive range of garments in the industry. With over 50 different standard sizes available off the shelf for lower extremity, upper extremity, abdominal and truncal patients, nobody is left untreated by Bio Compression. And for those rare occasions where our standard sleeves do not fit, our manufacturing facility produces custom garments once a week to assure everyone is properly fitted without having to wait.

All of our garments are made of high quality 200 Denier Nylon Oxford, coated with 3 mil of polyurethane to assure a level of water resistance that allows all of our sleeves to be cleaned. Engineered with our special baffle system to guarrantee there is no gapping during treatment, our sleeves are latex free and do not require expanders, separate tubing, or any other accessories. A simple connection system allows you to plug the sleeves into our pump with ease and be operational within seconds.

All of our lower extremity sleeves come complete with pull-up straps for ease of use, and our entire range of sleeves includes protective loops to stop unnecessary pulling of the tubes. Biocomfort Garments are manufactured with zippers from YKK, the best of its kind. We spare no cost in assuring that you get the greatest sleeve possible. Our goal is 100% satisfaction for every patient we treat.



### Baffle System

While many other companies promote an overlapping chamber system with their sleeves, our garments have been carefully engineered with a baffle system that assures the best flow of pressure from one chamber to the next. The construction of independently controlled pressure chambers assures there is never gapping, peaks and valleys or bleed-through with the delivered pressure.

## <u>highest Standards</u>




**Quick Connect System** 

Our Biocomfort Garments all come ready to use. Just line up the chamber numbers on our specially developed clips with the numbers on our pumps, squeeze the clip and insert. It's that easy to get your treatment sessions started.



YKK® Zippers

We spare no cost in assuring that your garment is the best possible product. All of our zippers come from YKK®, one of the leaders in the industry. Complete with automatic locking sliders, our sleeves will not unzip accidently when inflated.



Welded Air Connection Ports

All of our sleeves come complete with connection ports that are RF Welded into the sleeves. This construction guarantees that there will be no leaking, no breaking, and a perfect flow of air each and every time you sit down for a treatment.



Integrated Pull-Up Straps

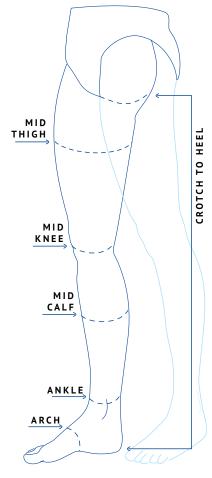
All of our lower extremity garments come complete with built-in pull-up straps. While our garments are already the easiest to don and doff, we have taken every step possible to assure your patients are compliant every step of the way.

## 4 Chambe STANDARD LEG SLEEVE





4 Chamber Standard Leg Sleeve Size and Part Number  Measurements below are in Centimeters and are the maximum allotted point on limb												
		Measureme		e in <b>Centime</b> Circumferen		tne maximun	n allotted poi	nt on limb	Lengths			
Part Number	Si	ze	Crotch to Heel (Length)	Inguinal Crease								
GN-3045-S	Small	Narrow	65	64	56	51	46	50	65	69		
GN-3045-M	Medium	Narrow	70	65	58	51	46	50	71	81		
GN-3045-L	Large	Narrow	71	66	61	53	46	50	81	91		
GS-3045-H	Half	Standard	N/A	N/A	74	69	60	56	48	N/A		
GS-3045-S	Small	Standard	79	76	71	62	55	50	65	69		
GS-3045-M	Medium	Standard	81	76	71	62	55	50	71	81		
GS-3045-L	Large	Standard	84	81	76	66	55	50	81	91		
GW-3045-H	Half	Wide	N/A	N/A	78	71	74	58	48	N/A		
GW-3045-S	Small	Wide	90	86	78	71	65	55	65	69		
GW-3045-M	Medium	Wide	93	86	76	71	65	57	71	81		
GW-3045-L	Large	Wide	94	91	81	74	61	52	81	91		
GXW-3045	Medium	Extra Wide	112	104	91	86	76	57	74	81		

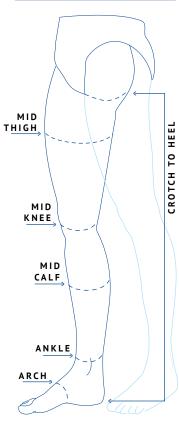


## 4 Chamber ADJUSTABLE LEG SLEEVE





4 Chamber Adjustable Leg Sleeve Size and Part Number													
	Measurements below are in <b>Centimeters</b> and are the maximum allotted point on limb												
	Circumferences												
Part Number	Si	ze	Arch (Instep)	Crotch to Heel (Length)	Inguinal Crease								
GA-3045-H	Half	Adjustable	N/A	N/A	81	76	60	56	48	N/A			
GA-3045-S	Small	Adjustable	86	84	78	70	55	50	65	69			
GA-3045-M	Medium	Adjustable	89	86	79	70	55	50	71	81			
GA-3045-L	Large	Adjustable	94	91	84	74	55	50	81	91			
GWA-3045-H	Half	Adj. Wide	N/A	N/A	85	79	74	58	48	N/A			
GWA-3045-S	Small	Adj. Wide	98	94	85	79	65	55	65	69			
GWA-3045-M	Medium Adj. Wide 100 93 85 79 65 57								71	81			
GWA-3045-L	Large Adj. Wide 102 97 89 81 61 57								81	91			
GXWA-3045	Medium	Adj. Extra Wide	119	112	99	94	76	57	74	81			

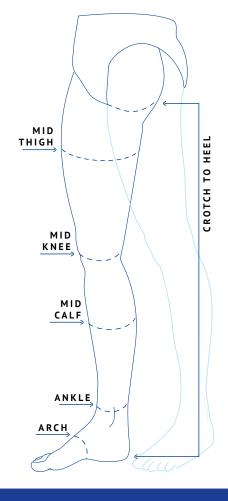


## STANDARD LEG SLEEVE





8 Chamber Standard Leg Sleeve Size and Part Number												
		Measureme	nts below are	in <b>Centime</b>	ters and are	the maximum	allotted poi	nt on limb				
				Circumferen	ces				Lengths			
Part Number	Si	ize	Thigh below Crotch	Mid Thigh	Mid Knee	Mid Calf	Ankle	Arch (Instep)	Crotch to Heel (Length)	Inguinal Crease		
G8-3045-S	Small	Standard	79	76	71	62	55	49	65	69		
G8-3045-M	Medium	Standard	81	76	71	62	55	49	71	81		
G8-3045-L	G8-3045-L Large Standard 84 81 76 66 55 49											
GN8-3045-S	Small	Narrow	65	63	56	51	46	49	65	69		
GN8-3045-M	Medium	Narrow	70	65	58	51	46	49	71	81		
GN8-3045-L	Large	Narrow	71	66	61	53	46	49	81	91		
GW8-3045-S	Small	Wide	90	86	77	71	65	55	65	69		
GW8-3045-M	GW8-3045-M Medium Wide 93 86 76 71 65 57											
GW8-3045-L	Large	Wide	94	91	81	74	65	57	81	91		
GXW8-3045	Medium	Extra Wide	112	104	91	86	76	57	74	81		

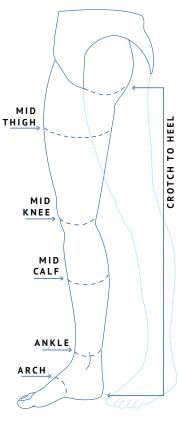


## ADJUSTABLE LEG SLEEVE





	8 Chamber Adjustable Leg Sleeve Size and Part Number												
	Measurements below are in <b>Centimeters</b> and are the maximum allotted point on limb												
				Lengths									
Part Number	Si	ze	Arch (Instep)	Crotch to Heel (Length)	Inguinal Crease								
A8-3045-S	Small	Adjustable	49	65	69								
A8-3045-M	Medium	Adjustable	89	86	79	70	55	49	71	81			
A8-3045-L	Large	Adjustable	94	91	84	74	55	49	81	91			
GWA8-3045-S	Small	Adj. Wide	98	94	85	79	65	55	65	69			
GWA8-3045-M	Medium	Medium Adj. Wide 100 93 85 79 65 57								81			
GWA8-3045-L	Large	Adj. Wide	57	81	91								
GXWA8-3045	Medium	Adj. Extra Wide	119	112	99	94	76	57	74	81			



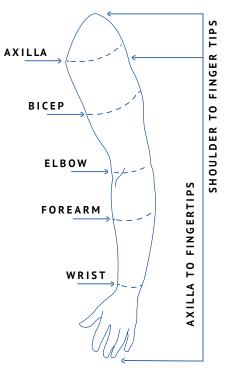


11





4 (	4 Chamber Arm Sleeve Size and Part Number												
Measurements below are in <b>Centimeters</b> and are the maximum allotted point on limb													
	Circumferences Lengths												
Part Number	Size	Axilla	Bicep	Elbow	Forearm	Wrist	Axilla to Fingertips	Shoulder to Fingertips					
GS-3035-S	Small	60	56	49	44	38	61	67					
GS-3035-M	GS-3035-M Medium 69 66 61 53 46												
GS-3035-L	Large	65	61	55	48	41	79	90					

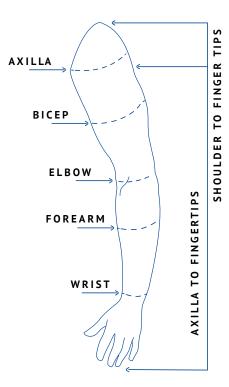


## 4 Chamber & SHOULDER SLEEVE





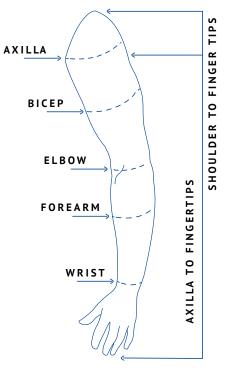
4 Cha	4 Chamber Arm & Shoulder Sleeve Size and Part Number												
	Measurements below are in <b>Centimeters</b> and are the maximum allotted point on limb												
	Len	gths											
Part Number	Part Number Size Side Axilla Bicep Elbow Forearm Wrist												
GS-3035-SH-S-L	GS-3035-SH-S-L Small Left 60 56 49 44 38												
GS-3035-SH-S-R	Small	Right	60	56	49	44	38	61	67 +20				
GS-3035-SH-M-L	Medium	Left	69	66	61	53	46	71	79 +20				
GS-3035-SH-M-R	Medium	Right	69	66	61	53	46	71	79 +20				
GS-3035-SH-L-L	GS-3035-SH-L-L Large Left 65 61 55 48 41												
GS-3035-SH-L-R	Large	Right	65	61	55	48	41	79	90 +20				







8 0	8 Chamber Arm Sleeve Size and Part Number												
Measurements below are in <b>Centimeters</b> and are the maximum allotted point on limb													
Circumferences Lengths													
Part Number	Part Number Size Axilla Bicep Elbow Forearm Wrist												
G8-3035-S	Small	60	56	49	44	38	61	67					
G8-3035-M	G8-3035-M Medium 69 66 61 53 46 71 79												
G8-3035-L	G8-3035-L Large 65 61 55 48 41 79 90												

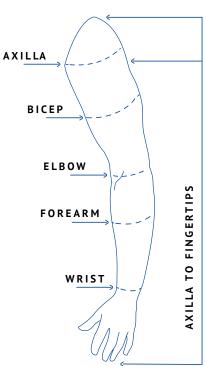


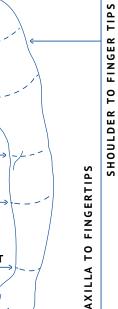
## ARM & SHOULDER SLEEVE





8 Chamber Arm & Shoulder Sleeve Size and Part Number												
	Measurements below are in <b>Centimeters</b> and are the maximum allotted point on limb											
	Len	gths										
Part Number	Part Number Size Side Axilla Bicep Elbow Forearm Wrist											
G8-3035-SH-S-L	G8-3035-SH-S-L Small Left 60 56 49 44 38											
G8-3035-SH-S-R	Small	Right	60	56	49	44	38	61	67+20			
G8-3035-SH-M-L	Medium	Left	69	66	61	53	46	71	79+20			
G8-3035-SH-M-R	Medium	Right	69	66	61	53	46	71	79+20			
G8-3035-SH-L-L	79	90+20										
G8-3035-SH-L-R	Large	Right	65	61	55	48	41	79	90+20			





For those patients who have truncal swelling that does not involve inflammation of the arms, our 4 Chamber Bio Vest is the ideal garment for treatment. Fully adjustable with 6 hook and loop straps, pressure begins around the shoulder and neck area and slowly moves down the front side of the torso for effective lymphatic drainage in areas formerly difficult to treat.



Part Number: GV-3000

### ELITE-16-CHAMBER BILATERAL BIO VEST






Part Number: GV-3010-S-2/M-2/L-2

Continuing the quest to meet the needs of all patients with arm and chest lymphedema, our 16 chamber bilateral arm and vest garment is an all-in-one garment that provides compression to both arms and chest. A simple hook and loop adjustment in the back during the initial fitting and a zippered front for donning thereafter provides ease of use. The unique design of this garment insures a proper fit that lends to no migration while in use. When used with the Bio Compression SC-4008-DL Device, compression in any chamber of the garment can be adjusted for comfort and effectiveness.

## 8 Chamber BIO VEST





This 8 chambered sleeve provides tissue fluid movement from the arm all the way to the thoracic duct. With a chamber located directly at the axillary area, scar tissue and axillary nodes are effectively addressed. Chest edema is not a problem with the Elite-8 Vest. If the thoracic duct is blocked and/or not draining adequately, fluids will be redirected in a downward motion thereby creating new channels. This process, called lymphangiogenesis, is the magic performed by this garment and the ultimate goal for compression from the arm all the way to the thoracic duct. Donning the garment is simple and the initial adjustable fitting insures a proper fit every time with no migration while in use.

### Indications for Use:

- Lymph Node Dissection
- Lymph Node Obstructions
- Surgical Damage to the Lymph Vessels and/or nodes
- Radiation Therapy
- Trauma

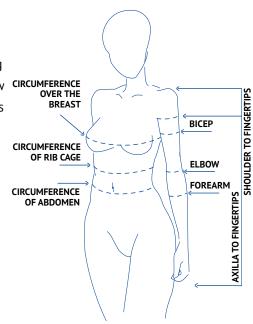
### **Key Features:**

- Axilla Compression
- Chest Compression
- Triple Action Fluid Movement: Axilla

Thoracic Duct
Directional Flow

- Adjustable fit with no migration
- Easy Donning and Doffing

L	Upper Extremity/8 Chamber Garment Sizing Chart											
	Measurements below are in <b>Centimeters</b> and are the maximum allotted point on limb											
				Lengths								
Part Number	Size	Side	Wrist	Axilla to Fingertips	Shoulder to Fingertips	Thorax (Adjustable)						
GV-3010-S-L Small Left 63 60 53 51 48 65 75 71 to 140												
GV-3010-S-R	Small	Right	63	60	53	51	48	65	75	71 to 140		
GV-3010-M-L	Medium	Left	63	60	53	51	48	71	81	71 to 140		
GV-3010-M-R	Medium	Right	63	60	53	51	48	71	81	71 to 140		
GV-3010-L-L Large Left 63 60 53 51 48 79 89 71 to 140										71 to 140		
GV-3010-L-R	GV-3010-L-R Large Right 63 60 53 51 48 79 89 71 to 140											



## 16 Chamber





This 16 chamber all-in-one pant offers a unique design covering the entire lower body. The garment addresses not only lower extremities but the difficult to treat areas of the groin, buttocks and abdomen. This garment is designed to direct fluid movement from the foot all the way to the inguinal nodes and thoracic duct for drainage while also creating new channels. Sizing is not a problem with our pants as each patient is custom-fitted to ensure that an ideal treatment is delivered each and every time. With two front zippers and easy to use pull-up straps, this garment is simple to don and doff for every patient. The Bio Pants provide the best possible solution for the most difficult conditions.

### Benefits:

- Reduces Pain
- Improves Lymphatic and Vascular Flow
- Promotes Wound Healing
- Prevents Infection
- DVT Prophylaxis
- Reduce Edema

### Indications:

- Lymph Node Dissection
- Lymph Node Obstructions
- Surgical Damage to the Lymph Vessels and/or Nodes
- Radiation Therapy
- Trauma

### Key Features:

- Full Lower Body Coverage Bilateral Legs Groin Buttocks Abdomen
- Custom Fit
- Comfortable Foot Design
- Easy to Don and Doff
- Directional Tissue Fluid Movement

	Bio Pants Standard Sizing Chart												
Measurements below are in <b>Centimeters</b> and are the maximum allotted point on limb													
	Circumferences Lengths												
Part Number Size Upper Abdomen Addomen Groin Mid thigh Knee Mid Calf Ankle Foot/ Abdomen Full Leg Lower Leg (GT) (AG) (AG)							Lower Leg (AD)	Foot					
GBA-3045-S-2	Small	112	112	76	74	71	63	53	51	38	74	46	30
GBA-3045-M-2 Medium 112 112 79 76 74 66 56 51										41	81	51	30
GBA-3045-L-2	GBA-3045-L-2 Large 122 122 89 86 81 74 61 51											56	30

## 8 Chamber





For the unilateral patient that has genital or abdominal swelling, our Bio Abdominal sleeve is the perfect solution for treatment. This 8 chamber garment helps overcome compromised lymphatic passages by moving fluid toward regional nodes for subsequent excretion. Compression is delivered from the foot to the inguinal crease through 7 chambers in the leg, and then massages the abdomen through a specially developed larger chamber that wraps around the waist. This garment is side-specific and is offered in three different standard sizes as well as custom-fit.

### Benefits:

- Reduces Pain
- Improves Lymphatic and Vascular Flow
- Promotes Wound Healing
- Prevents Infection
- DVT Prophylaxis
- Reduce Edema

### Key Features:

- Lower Body Coverage Unilateral Legs Buttocks Abdomen
- Comfortable Foot Design
- Easy to Don and Doff
- Directional Tissue Fluid Movement

### Bio Abdominal Sizing Chart Indications:

- Lymph Node Dissection
- Lymph Node Obstructions
- Surgical Damage to the Lymph Vessels and/or Nodes
- Radiation Therapy
- Trauma

BIO AI	Bio Abdominai Sizing Chart											
			Centimeters									
Part Number	Size	Side	Trunk Size Circumference	Full Leg Length								
GBA-3045-S-L	Small	Left	66 to 147	66								
GBA-3045-S-R	Small	Right	66 to 147	66								
GBA-3045-M-L	Medium	Left	66 to 147	81								
GBA-3045-M-R	Medium	Right	66 to 147	81								
GBA-3045-L-L	Large	Left	66 to 147	91								
GRA-3045-L-R	Large	Right	66 to 147	91								



## Custom Sleeves

Despite having the greatest selection of garments in the Pneumatic Compression Device industry, there will always be a patient who requires something special. Knowing that our goal is to treat 100% of the patients requiring our products, Bio Compression Systems manufactures custom garments once a week all year long. By filling out our custom order forms with the unique characteristics of your patient, we are able to treat patients with extreme swelling, very tall dimensions, and amputees. No other manufacturer can accomplish what we do, and we get it done in under 10 days.



Measuring and drawing out the pattern based on your patients' unique measurements



Sizing the material to the pattern



Cutting the material to size



Installing the baffles and connection ports



Custom fitting the RF sealing welds.



Hand sewing the zippers and binding



Transferring the pattern to the material

## Made to Order



Custom amputee sleeve



### Because every patient deserves the best possible treatment.

H&R Healthcare Ltd.
3 Redcliff Road
Melton
Hull HU14 3RS
United Kingdom

Phone: +44 (0)1482 631606

Email: customerservices@hrhealthcare.co.uk

www.hrhealthcare.co.uk

Bio Compression Systems 120 West Commercial Avenue Moonachie, NJ 07074, USA Phone: +1-201-939-0716

Toll-Free Phone (US): 800-888-0908 Email: biosystems@biocompression.com

www.biocompression.com

L-250 D EN 2023-08